

Automation Components, Inc.

TEMPERATURE | NICKEL RTDS | IMMERSION



IMMERSION Stainless Steel Immersion, Nickel RTD

The ACI Nickel Immersion Series features a ¼" diameter stainless steel probe with two, 14 inch 22 AWG Etched Teflon colored lead wires to differentiate the many different sensor types. The sensors in this series are manufactured using ACI's proven double encapsulation process to eliminate the effects of moisture upon the sensors and to increase the thermal response times using our high quality, thermally conductive epoxy. The immersion sensors come standard with a welded thermowell "-I" version but can also be ordered without the thermowell "-INW" version. The "-INW" Version includes a standard ½" NPS (National Pipe Straight) process thread to be used with an optional machined thermowell or in an existing thermowell application. This series can be ordered with optional NEMA rated weather proof enclosures and NIST Certificates as referenced on the back of the product data sheet. Please contact ACI for more information regarding this sensor or if you would like to discuss your application in further detail.

Applications: Chilled Water Systems, Hot Water Systems, Boilers, Pumps, Compressors, Chillers

20

The ACI Nickel Immersion Series is covered by ACI's Five (5) Year Limited Warranty. The warranty can be found in the front of ACI's Sensors & Transmitters catalog, as well as on ACI's web site, <u>workaci.com</u>.

Disclaimer: Specification of any thermowell and the materials of construction are the sole responsibility of the designer of the system that incorporates the thermowell. Sole responsibility for ensuring compatibility of the process fluid with the system rests with the end user.

PRODUCT SPECIFICATIONS	
Sensor Type Sensor Curve:	Nickel RTD PTC (Positive Temperature Coefficient)
Number Sensing Points:	One
Number Wires:	Two (Non-Polarity Sensitive)
Sensor Output @ 21.1°C (70°F) Lead Wire Colors:	1000 Ohms nominal (Red/Red)
	-40°C (-40°F): +/- 1.52°C (+/- 2.73°F) 0°C (-40°F): +/- 0.4°C (+/- 0.72°F)
Sensor Accuracy:	21.1°C (70°F): +/- 0.17°C (+/- 0.34°F) 54.4°C (130°F): +/- 0.56°C (+/- 1.00°F)
	121°C (250°F): +/- 1.25°C (+/- 2.25°F)
Din Standard Temperature Coefficient (0-100°C):	DIN 43760 6370 ppm / °C
Sensor Stability:	+/- 0.05% after 1000 Hours @ 150°C (302°F)
Response Time (63% Step Change):	8 Seconds nominal
Self-Heating Maximum Operating Current:	0.3°C/mW (Still Air) 5 mA
Sensor Operating Temperature Range:	-40 to 121°C (-40 to 250°F)
	"-GD" Enclosure: Galvanized Steel, -40°C to 121°C (-40°F to 250°F), NEMA 1 (IP10)
Enclosure Specifications (Temperature,	"-PB" Enclosure: ABS Plastic, -30°C to 90°C (-22°F to 194°F), UL94-HB, Plenum Rated
Flammability, NEMA/IP Ratings):	"-BB" Enclosure: Aluminum, -40°C to 121°C (-40°F to 250°F), Plenum Rated, NEMA 3R
	"-4X" Enclosure: Polystyrene Plastic, -40°C to 70°C (-40°F to 158°F), UL94-V2, NEMA 4X (IP 66)
Storage Temperature Range:	-40 to 85°C (-40 to 185°F)
Operating Humidity Range:	10 to 95% RH, non-condensing
Probe Diameter Thermowell Bore Diameter:	0.250" (6.35mm) 0.260"
Probe Material Thermowell Material:	304 Stainless Steel 304 Series Stainless Steel
Thermowell Instrument Process Thread Size:	1/2" NPS (National Pipe Straight) Female Thread 1/2" NPT (National Pipe Tapered) Male Thread
Fitting Material Flammability Rating:	Polyamide 66 (High Performance Nylon 66) UL94-HB
Fitting Thread Size:	1/2" NPS (National Pipe Straight) Male Thread
Foam Pad Material Flammability Rating:	Neoprene/EPDM/SBR Polymer UL94-HBF; FMVSS-302; MIL-R-6130C
Lead Length Conductor Size:	14″ (35.6 cm) 22 AWG (0.65mm)
Lead Wire Insulation Wire Rating:	Etched Teflon (PTFE) Colored Leads Mil Spec 16878/4 Type E)
Conductor Material:	Silver Plated Copper
Product Dimensions Product Weight:	See table on back of Product Data sheet
Agency Approvals:	CE, RoHS2, WEEE



X

20

MAXIMUM VELOCITY VS THERMOWELL INSERTION LENGHT MACHINED THERMOWELL

Straight Shanl	Straight Shank Insertion Length "U"				Stepped Shank Insertion Length "U"				
Material:	Media Type:	1.0" (25.4 mm)	2.5" (63.5 mm)	8.0" (203.2 mm)	4.0" (101.6 mm)	6.0" (152.4 mm)	12.0" (304.8 mm)	18.0" (457.2 mm)	24" (609.6 mm)
304/316 SS	Air/Gas/Steam ¹	349 ft/s (106.3 m/s)	349 ft/s (106.3 m/s)	71.9 ft/s (21.9 m/s)	109 ft/s (33.2 m/s)	73.6 ft/s (22.4 m/s)	19.4 ft/s (5.9m/s)	8.8 ft/s (2.7m/s)	5.2 ft/s (1.6m/s)
304/316 SS	Water	360 ft/s (109.7 m/s)	360 ft/s (109.7 m/s)	71.9 ft/s (21.9 m/s)	82.2 ft/s (25.1 m/s)	26.9 ft/s (8.2 m/s)	11.3 ft/s (3.4m/s)	4.7 ft/s (1.43m/s)	2.5 ft/s (0.8m/s)

Note 1: Values are for Air/Gas/Steam and similar density media based upon Max pressure of 2900 PSI @ 1000°F (537.8°C) | Note 2: Values are for Water (No Glycol or other Chemicals factored in) @ 68 °F (20°C) and max pressure of 5700 PSI. (Calculated to ASME PTC 19.3 TW-2016 Code B31.1) | Note 3: 6-24" Machined Thermowells meet ASME PTC 19.3 TW-2016 Code B31.1.

MAXIMUM PRESSURE VS TEMPERATURE RATINGS TWO-PART FABRICATED WELDED THERMOWELL							
Material:	70°F (21.1°C)	200°F (93.3°C)	400°F (204.4°C)	600°F (315.6°C)	800°F (426.7°C)	1000°F (537.8°C)	1200°F (648.9°C)
304/316 SS	982 PSI (67.7 Bar)	820 PSI (56.6 Bar)	675 PSI (46.5 Bar)	604 PSI (41.6 Bar)	550 PSI (37.9 Bar)	510 PSI (35.1 Bar)	290 PSI (20.0 Bar)

MAXIMUM FLUID VELOCITY RATINGS TWO-PART FABRICATED | WELDED THERMOWELL

Straight Shank Insertion Length "U"							
Material:	Media Type:	2.5" (63.5 mm)	4.0" (101.6 mm)	6.0" (152.4 mm)			
304/316 SS	Air/Gas/Steam ²	169 ft/s (51.5 m/s)	61 ft/s (18.6 m/s)	20 ft/s (6.1 m/s)			
304/316 SS	Water	88 ft/s (26.8 m/s)	20 ft/s (6.1 m/s)	10 ft/s (3.05 m/s)			

Note 2: Values are for Air/Gas/Steam and similar density media



8.0"

N/A

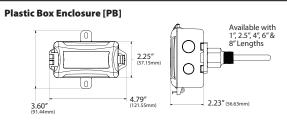
1.15 lbs

(0.522 kg)

0.36 lbs (0.163 kg)

DIMENSIONAL DRAWINGS, WEIGHTS

6



2.29" (58.04mm)

4.20'

2.95" (75 mm)

4.70"

(119.50mm)

0

- 1.65" (42mm)

Available with 1", 2.5", 4", 6" & 8" Lengths

Available with 1", 2.5", 4", 6" & 8" Lengths

ľ

2.34" (59.38mm)

lastic Box Enclosure [PB] Weights						
ACI Model #	1.0"	2.5"	4.0"	6.0"		
A/xx-INW-yy-PB	0.20 lbs. (0.091 kg)	0.24 lbs. (0.109 kg)	0.28 lbs. (0.127 kg)	0.32 lbs. (0.145 kg)		
A/xx-I-yy-PB	N/A	0.24 lbs. (0.109 kg)	0.60 lbs. (0.272 kg)	0.64 lbs. (0.290 kg)		

0.58 lbs

(0.263 kg)

0.74 lbs

(0.336 kg

0.92 lbs

(0.417 kg)

Galvanized Enclosure [GD] Weights

0.40 lbs.

(0.182 kg

A/xx-IM-yy-PB

ACI Model #	1.0"	2.5"	4.0"	6.0"	8.0"
A/xx-INW-	0.62 lbs.	0.66 lbs.	0.70 lbs.	0.74 lbs.	0.78 lbs
yy-GD	(0.281 kg)	(0.299 kg)	(0.318 kg)	(0.336 kg)	(0.354 kg)
A/xx-I-yy-GD	N/A	0.88 lbs. (0.399 kg)	1.00 lbs. (0.454 kg)	1.04 lbs. (0.472 kg)	N/A
A/xx-IM-yy-GD	0.81 lbs.	1.00 lbs.	1.16 lbs.	1.32 lbs.	1.55 lbs
	(0.367 kg)	(0.454 kg)	(0.526 kg)	(0.599 kg)	(0.703 kg)

Bell Box Enclosure [BB] Weights

ACI Model #	1.0"	2.5"	4.0"	6.0"	8.0"
A/xx-INW-yy-BB	0.64 lbs.	0.68 lbs.	0.70 lbs.	0.74 lbs.	0.80 lbs
	(0.290 kg)	(0.308 kg)	(0.318 kg)	(0.336 kg)	(0.363 kg)
A/xx-I-yy-BB	N/A	1.02 lbs. (0.463 kg)	1.00 lbs. (0.454 kg)	1.04 lbs. (0.472 kg)	N/A
A/xx-IM-yy-BB	0.83 lbs.	1.02 lbs.	1.16 lbs.	1.32 lbs.	1.59 lbs
	(0.376 kg)	(0.463 kg)	(0.526 kg)	(0.599 kg)	(0.721 kg)

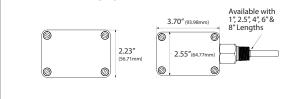
NEMA 4X Enclosure [4X]

Galvanized Enclosure [GD]

8

Bell Box Enclosure [BB]

C



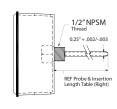
NEMA 4X Enclosure [4X] Weights

ACI Model #	1.0"	2.5"	4.0"	6.0"	8.0"
A/xx-INW-yy-4X	0.28 lbs.	0.32 lbs.	0.36 lbs.	0.40 lbs.	0.44 lbs
	(0.127 kg)	(0.145 kg)	(0.163 kg)	(0.181 kg)	(0.200 kg)
A/xx-l-yy-4X	N/A	0.64 lbs. (0.290 kg)	0.68 lbs. (0.308 kg)	0.72 lbs. (0.327 kg)	N/A
A/xx-IM-yy-4X	0.48 lbs.	0.66 lbs.	0.82 lbs.	1.00 lbs.	1.27 lbs
	(0.218 kg)	(0.299 kg)	(0.372 kg)	(0.454 kg)	(0.576 kg)

N/A = Not Available | **xx** = Sensor Type | **yy** = Insertion Length

PROBE AND INSERTION LENGTH IMMERSION NO WELL

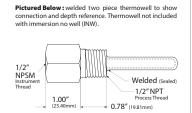
20



Pictured Above: immersion no well (INW) sensor in Bell Box Enclosure (BB).

X

COMPLIANT



Probe & Insertion Length

Probe Length	Insertion Length	ACI Part #	Thermowell Part #
3"	2.81" +/- 0.13"	A/xx-INW-1"-yy-zz	A/M1"
4.5"	4.31" +/- 0.13"	A/xx-INW-2.5"-yy-zz	A/2.5" or A/M2.5"
6"	5.81" +/- 0.13"	A/xx-INW-4"-yy-zz	A/4" or A/M4"
8"	7.81" +/- 0.13"	A/xx-INW-6"-yy-zz	A/6" or A/M6"
10"	9.81" +/- 0.13"	A/xx-INW-8"-yy-zz	A/M8"
13"	12.75" +/- 0.13"	A/xx-INW-12"-yy-zz	A/M12"
19"	18.75" +/- 0.13"	A/xx-INW-18"-yy-zz	A/M18"
25"	24.75" +/- 0.13"	A/xx-INW-24"-yy-zz	A/M24"

TEMPERATURE | NICKEL RTDS | IMMERSION

Automation Components, Inc.



CUSTOM ORDERING WELDED TH	ERMOWELL Ar B. C. D. E. F.	MODEL #
A. Sensor Series No Selection Required	A/>	A/
B. Model Series No Selection Required	1K-NI	1K-NI
C. Configuration <i>Select One (1)</i>	I=Immersion with Welded Thermowell	
D. Insertion Length <i>Select One (1)</i>	2.5 " = 2.5" Insertion 4 " = 4" Insertion 6 " = 6" Insertion	
E. Enclosure Select One (1)	GD=Galvanized PB=Plastic BB=Aluminum, NEMA 3R 4X=NEMA 4X	
F. NIST Select One (1)	= No NIST Certificate NIST = NIST Certificate (3 Points)	

CUSTOM ORDERING MACHINED THERMOWELL

CUSTOM ORDERING MACHINED	CUSTOM ORDERING MACHINED THERMOWELL Model # Example: A/ 11K-N1 IM 4" GD NIST					
A. Sensor Series No Selection Required	A/>	A/				
B. Model Series No Selection Required	1K-NI	1K-NI				
C. Configuration Select One (1)	IM=Immersion with Machined Thermowell					
D. Insertion Length Select One (1)	1" = 1" Insertion 2.5" = 2.5" Insertion 4" = 4" Insertion 6" = 6" Insertion 8" = 8" Insertion					
E. Enclosure Select One (1)	GD=Galvanized PB=Plastic BB=Aluminum, NEMA 3R 4X=NEMA 4X					
F. NIST Select One (1)	= No NIST Certificate NIST = NIST Certificate (3 Points)					

Note: Machined Thermowells with lengths of 12", 18" and 24" are available and must be ordered separately | See the Machined Thermowells Data Sheet (Accessories)

CUSTOM ORDERING SENSOR ONLY NO THERMOWELL NO del # Example: A/ 11K-NI INW 4" GD NIST					
A. Sensor Series No Selection Required	A/	A/			
B. Model Series No Selection Required	1K-NI	1K-NI			
C. Configuration Select One (1)	INW = Immmersion without Thermowell				
D. Insertion Length Select One (1)	1" = 1" Insertion 2.5" = 2.5" Insertion 4" = 4" Insertion 6" = 6" Insertion 8" = 8" Insertion 12" = 12" Insertion 18" = 18" Insertion 24" = 24" Insertion				
E. Enclosure Select One (1)	GD=Galvanized PB=Plastic BB=Aluminum, NEMA 3R 4X=NEMA 4X				
F. NIST Select One (1)	= No NIST Certificate NIST = NIST Certificate (3 Points)				

ACCESSORIES ORDERING		Model # Example: NSG HEAT TRANSFER PASTRE 2 oz Or 102595
Model #	ltem #	Description
NSG Heat Transfer Paste 2 oz.	102595	Thermal Grease, 2 oz. Tube, Silicone Free, -40 to 320°F (-40 to 160°C)
NSG Heat Transfer Paste 16 oz.	140574	Thermal Grease, 16 oz. Jar, Silicon Free, -40 to 390°F (-40 to 198°C)
A/2.5"	128349	2.5" (63.5 mm) Insertion, 304 Stainless, Welded, 1/2" NPT Thermowell
A/4"	128350	4" (101.6 mm) Insertion, 304 Stainless, Welded, 1/2" NPT Thermowell
A/6"	128351	6" (152.4 mm) Insertion, 304 Stainless, Welded, 1/2" NPT Thermowell
A/M1"	128337	1" (25.4 mm) Insertion, 304 Stainless, Machined, 1/2" NPT Thermowell
A/M2.5"	128338	2.5" (63.5 mm) Insertion, 304 Stainless, Machined , 1/2" NPT Thermowell
A/M4"	128343	4" (101.6 mm) Insertion, 304 Stainless, Machined, 1/2" NPT Thermowell
A/M6"	128344	6" (152.4 mm) Insertion, 304 Stainless, Machined, 1/2" NPT Thermowell
A/M8"	138725	8" (203.2 mm) Insertion, 304 Stainless, Machined, 1/2" NPT Thermowell
A/M12"	128339	12" (304.80 mm) Insertion, 304 Stainless, Machined, 1/2" NPT Thermowell
A/M18"	128341	18" (457.20 mm) Insertion, 304 Stainless, Machined, 1/2" NPT Thermowell
A/M24"	128342	24" (609.6 mm) Insertion, 304 Stainless, Machined, 1/2" NPT Thermowell
A/M2.5" - 316SS	128352	2.5" (63.5 mm) Insertion, 316 Stainless, Machined, 1/2" NPT Thermowell
A/M4" - 316SS	128353	4" (101.6 mm) Insertion, 316 Stainless, Machined, 1/2" NPT Thermowell
A/M6" - 316SS	128354	6" (152.4 mm) Insertion, 316 Stainless, Machined, 1/2" NPT Thermowell

20)